How Do I Accept a Grant

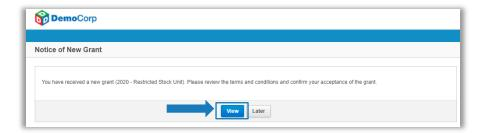


Overview

To accept a grant, complete the following steps in your stock plan account.

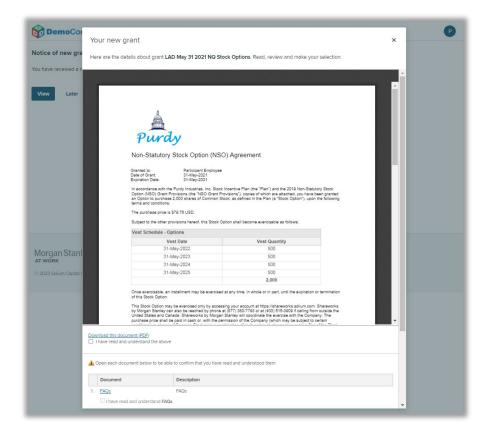
1. Login

Log in to your stock plan account and click "View" to begin the grant acceptance process.



2. View Details

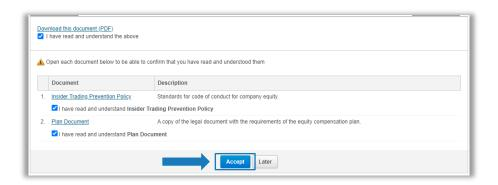
View your grant agreement and any other plan documents.



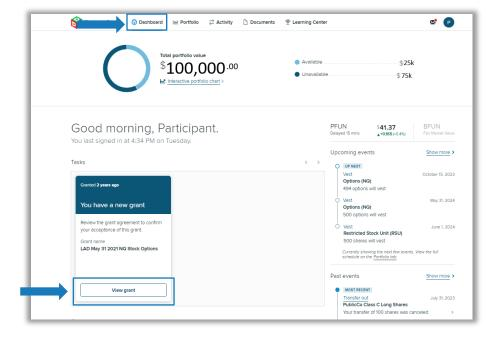
Morgan Stanley

3. Agreement

Check the boxes to confirm you opened and read all documents and click "Accept".



You may also accept your grant agreements directly from your stock plan account Dashboard by clicking "View Grant" under "Tasks".



Morgan Stanley

Have Questions?

Visit the Morgan Stanley at Work Support Center https://www.morganstanley.com/content/msdotcom/en/atwork/support

Or call

Toll-free: 1877-380-7793 - 8:00 a.m. to 8:00 p.m. ET

North America only

Morgan Stanley Smith Barney LLC ("Morgan Stanley"), its affiliates and Morgan Stanley Financial Advisors or Private Wealth Advisors do not provide tax or legal advice. Clients should consult their tax advisor for matters involving taxation and tax planning and their attorney for legal matters.

Morgan Stanley at Work services are provided by Morgan Stanley Smith Barney LLC, member SIPC, and/or its affiliates, all wholly ow owned subsidiaries of Morgan Stanley.

©2023 Morgan Stanley Smith Barney LLC. Member SIPC.

CRC 5859672 02/25